

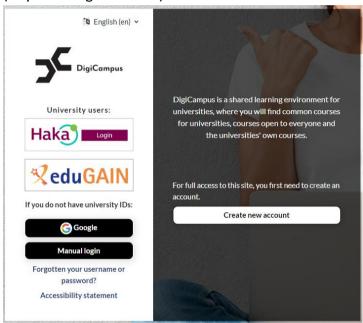




## Instructions for moderators: creating a Digicampus account

Here is a step-by-step guide for enrolling in the UnaVEx moderator training course page. All the Virtual Exchange Week activities take place in an online learning environment called *Digicampus*.

- 1. Go to https://digicampus.fi/login/index.php
- 2. Register to Digicampus using your University email (Create new account) (or your Google address).















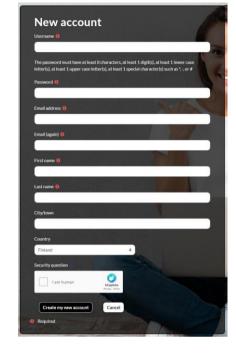




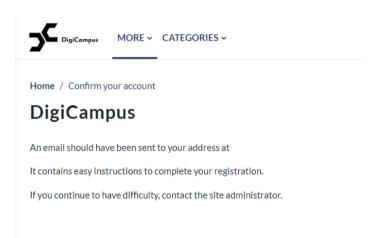




3. Registering with your University email address: fill in your personal information and press 'Create my new account'.



4. Then you should see this view. Next, check your email inbox.



5. Open the message sent to your email

Digicampus-tukipalv.

DigiCampus: account confirmation - Hi, A new account has been requested at 'DigiCampus' using your email address. To ...

and click the link:





















### DigiCampus: account confirmation

Digicampus-tukipalvelu (via DigiCampus) <noreply@digicampus.fi>
Hi,

A new account has been requested at 'DigiCampus' using your email address.

To confirm your new account, please go to this web address:

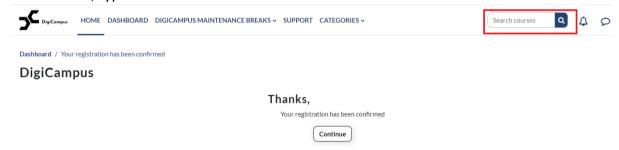
https://digicampus.fi/login/confirm.php?data=BqYrTUDIAkHgc7x/kokeilu

In most mail programs, this should appear as a blue link which you can just click on. If that doesn't work, then cut and paste the address into the address line at the top of your web browser window.

If you need help, please contact the site administrator,

Digicampus-tukipalvelu

6. Now you have created your Digicampus account. To enroll in the Virtual Exchange as a moderator, type 'UH: 1. UnaVEx moderators' into the search bar:



or use this link: <a href="https://digicampus.fi/course/view.php?id=5313">https://digicampus.fi/course/view.php?id=5313</a>

7. Enrolment key: unamod





















## **Enrolment options**

UH: 1. UnaVEx moderators &



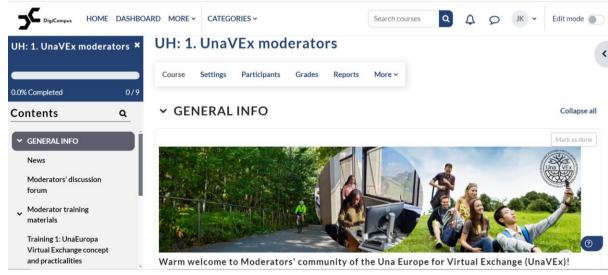
Teacher: Laura Riuttanen

Kotiorganisaatio/hanke: Helsingin yliopisto

### → Self enrolment (Student)

Continue Con
Enrol me

8. This is your UnaVEx Moderator course page view. You are all set!











































Mark as done

# After the Virtual Exchange Week(s): Instructions on getting credits for being a moderator

- 1. After moderating the Virtual Exchange Week(s) and writing your study report, go to the bottom of the Moderator course page
  - VOLUNTARY: study report submission for credits at University of Helsinki

To receive credits for being a moderator during Virtual Exchange Week(s), you must

1. Write and submit a study report

2. register via Open University
using the links below.

Mark as done

Opened: Wednesday, 8 May 2024, 12:00 AM

2. After you have submitted your study report, click 'Registration for credits at University of Helsinki' and follow the link in the instructions:

Registration of credits for moderators at University of Helsinki

3.













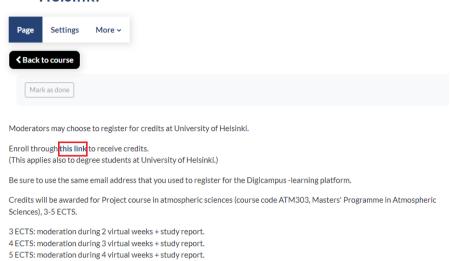








## Registration of credits for moderators at University of Helsinki



Moderators will also be awarded an internship certificate (non-ECTS) regardless of registration for credits.

 $\label{please} \mbox{{\tt PLEASE}} \ \mbox{{\tt NOTE:}} \ \mbox{{\tt Participation}} \ \mbox{{\tt in}} \ \mbox{{\tt the}} \ \mbox{{\tt virtual}} \ \mbox{{\tt week}} \ \mbox{{\tt awards}} \ \mbox{{\tt a separate}} \ \mbox{{\tt credit.}}$ 

### 4. Click 'Register for course'



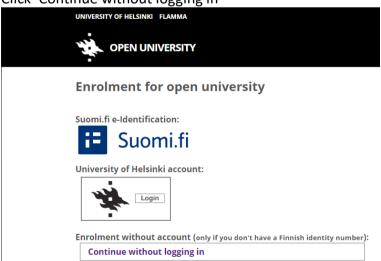
### Project course in atmospheric sciences (CLUVEX-virtual exchange moderators) (3 op)

Project course in atmospheric sciences, Project course in atmospheric sciences (CLUVEX-virtual exchange moderators) Lecture Course Registration begins 4/29/2024 11:00 AM and ends 7/31/2025.

Places are available.

» Register for course

### Click 'Continue without logging in'























6. Fill in your personal information and press 'Continue'.



#### Registration for a course

Free of charge

Climate University for Virtual Exchanges (CLUVEX), Climate University for Virtual Exchanges (CLUVEX) (1 op)

Please fill out the following form and correct any inaccurate or outdated information. It is important that you keep your contact details up to date. We will use this email address and phone number to notify you of any available places should you be reserve listed for a course. It may also be necessary to send you urgent messages during your studies. For matters subject to data protection, we use only the email address indicated here.

PERSONAL INFORMATION	
Last name:	First name(s):
Personal ID number or birthday (dd.mm.yyyy) if you don't have a Finnish personal ID:	Gender: O man O woman O other O prefer not to respond  Native language:  [Suomi Y]
Citizenship:   Finland	Home municipality at the beginning of the year:
Mobile phone:  The open university uses a text message service to communicate urgent information (such as changes to lecture schedules and venues as well as places becoming available to students on the reserve list).	Email address:  The open university uses email to communicate urgent information (such as changes to lecture schedules and venues as well as places becoming available to students on the reserve list).  Your email address on the MOOC course:













